Matthew J. Strickler Secretary of Natural Resources

Clyde E. Cristman *Director* 



Administration and Finance

Russell W. Baxter

Deputy Director of

Rochelle Altholz

Denuty Director of

Russell W. Baxter
Deputy Director of
Dam Safety & Floodplain
Management and Soil & Water
Conservation

Thomas L. Smith Deputy Director of Operations

July 29, 2021

Northern Virginia Community College Facilities Planning and Support Services Northern Virginia Community College Alexandria Campus 8333 Little River Turnpike Annandale VA 22003

Your nutrient management plan (NMP) dated 7/15/2021 for Northern Virginia Community College Alexandria Campus located in the City of Alexandria has been approved by the Virginia Department of Conservation and Recreation (DCR). The approved plan is for 9.38 acres.

This site has not been inspected by DCR and this approval is contingent upon field conditions being as stated in the NMP. Any revisions to this plan must be approved by DCR. Please note that this letter should be kept with the NMP and supporting documentation including nutrient application records. This plan expires on 7/15/2024. Please feel free to contact me with any questions or concerns regarding this approval.

Best regards,

Anita Tuttle

Teto Tutto

Urban Nutrient Management Coordinator Division of Soil and Water Conservation 600 East Main Street, 24<sup>th</sup> Floor Richmond VA 23219 (804) 513-5958

# Nutrient Management Plan for the Alexandria Campus Northern Virginia Community College

### Prepared for:

Northern Virginia Community College Facilities Planning & Support Services, CW312 8333 Little River Turnpike Annandale, VA 22003

### Prepared By:

# Sara J. Rilveria/Certified Nutrient Management Planner - Certification No. 943

# WSSI, Inc. 8525 Bell Creek Road Mechanicsville, VA 23116

|                       | Location Information              |
|-----------------------|-----------------------------------|
| Physical Address      | 5000 Dawes Ave                    |
| City State Zip        | Alexandria, VA 22311              |
| Coordinates           | +38 50' 31.19"                    |
| NAD 83<br>Deg Min Sec | - 77 6' 47.84"                    |
| VAHU6 Watershed Code  | PL25 – Potomac River-Fourmile Run |
| County                | Alexandria City                   |

| County            | Alexandria City                       |
|-------------------|---------------------------------------|
|                   | Square Footage of Management Areas    |
| Total             | 9.38 acres (408,862 ft²)              |
| Area 1            | 9.38 acres (408,862 ft <sup>2</sup> ) |
| Plan Start Date   | July 15, 2021                         |
| Plan End Date     | July 15, 2024                         |
| Planner Signature | Sara Rilveria                         |

# **TABLE OF CONTENTS**

| 1.0 | INTRODUCTION AND SITE DESCRIPTION  | . 1        |
|-----|--|------------|
| 1.1 | Introduction   | . 1        |
| 1.2 | Site Description   | . 1        |
| 1.3 | Current and Future Turf Maintenance  | . 1        |
| 2.0 | SOIL SAMPLING AND ANALYSIS   | . 2        |
| 3.0 | NUTRIENT MANAGEMENT AREAS  | . 2        |
| 3.1 | Nutrient and Liming Applications   | . 3        |
| 3   | 3.1.1 Nitrogen, Phosphorous and Potassium                                  | . 3        |
| 3   | 3.1.2 Lime and pH  | . 3        |
| 3.2 | Problem Turfgrass Areas and Temporarily Inactive Nutrient Management Areas | <b>,</b> 4 |
| 3.3 | Selection of Fertilizers   | , <b>4</b> |
| 3.4 | Pre- and Post-Emergent Herbicides  | . 4        |
| 3.5 | Precautions for Fertilizer Applications                                    | . 5        |
| 4.0 | ENVIRONMENTALLY SENSITIVE AREAS AND RECOMMENDED BUFFERS                    | 5          |
| 5.0 | OTHER TURF MANAGEMENT CONSIDERATIONS                                       | . 6        |
| 6.0 | RECORDKEEPING  | . 6        |
| 7.0 | REFERENCES   | . 7        |

### **TABLES**

**Table 1: Soil Test Summary** 

Table 2: Nutrient Application Worksheet for Nutrient Management Area 1

### **FIGURES**

Figure 1: Project Location
Figure 2: Soil Sampling Areas

Figure 3: Nutrient Management Area

Figure 4: Liming Areas

### **APPENDICES**

**Appendix A: Laboratory Soil Test Results Appendix B: Application Record Forms** 

#### 1.0 INTRODUCTION AND SITE DESCRIPTION

#### 1.1 Introduction

This Nutrient Management Plan (NMP) is for the Alexandria Campus of the Northern Virginia Community College (NOVA) located in the northwestern corner of the City of Alexandria, Virginia, just south of Leesburg Pike and north of I-395 (Figure 1).

This NMP addresses only the nutrient management of turfgrass. Management of other vegetated areas containing trees, flowering ornamentals, small shrubs and groundcovers, is performed by each facility and their landscape contractor based on very site-specific conditions including but not limited to the type and status of vegetated areas, annual soil testing, and the occurrence of pests and weeds. This NMP is effective for three years until July 15, 2024 or until major renovation or other changes to maintenance practices occur. This NMP should be used as a resource for planning the quantity and timing of turfgrass nutrient application based on sound agronomic practices.

### 1.2 Site Description

The 58-acre Alexandria Campus contains turfgrass in many areas including around campus buildings, along roadways and around and within parking lots. The Alexandria Campus contains one athletic field located at the northeastern end of the campus. All turf areas have been seeded with a tall fescue blend (mix of fine leaved tall fescue and Kentucky bluegrass) and are therefore categorized as cool season turf.

In general, turf conditions are fair to good. Turf in some areas is thin, with bermudagrass mixed in and appears to need topsoil and overseeding. There are a few small turf areas with limited groundcover, thin topsoil, steep slopes, and over-compacted soil. These problem areas, which are addressed in Section 3.2, are generally located in the westernmost parking lot located, along Dawes Avenue and behind the AE building and on the slope from AFA building down to East Campus Drive.

There is no irrigation at the Alexandria Campus.

#### 1.3 Current and Future Turf Maintenance

All turf maintenance is performed by NOVA's landscaping contractor including mowing, herbicide, fertilizer, and lime applications, as well as aeration and overseeding.

A landscaping maintenance contractor will be performing most turf management including all nutrient applications. It will be the responsibility of the Landscape Supervisor and the campus Facility Manager to ensure the management plan is followed.

### 2.0 SOIL SAMPLING AND ANALYSIS

Although most of the soils in the turf areas have been modified by cut and fill activities, the soils still retain most of the characteristics presented in the U.S. Department of Agriculture (USDA) soil survey and may still be classified as sandy to clay loams.

Soil samples were collected on March 17, 2021 from five (5) different turfgrass areas across the campus and submitted for laboratory analysis including pH, buffer pH, phosphorus and potassium, and other soil properties. Figure 2 shows the locations of the soil sampling areas as well as environmentally sensitive areas and Table 1 presents the laboratory results. Appendix A presents the soil laboratory data. No sampling was performed within wooded or landscaped areas.

Soil laboratory results were converted into nutrient management ratings based on the Virginia Nutrient Management Standards and Criteria (VNMS&C). Soil phosphorous levels ranged from L- to H-, and potassium concentrations ranged from M to H. Soil pH ranged from 5.4 to 6.7 Standard Units (SU), with only two samples having a pH below the target level of 6.2 for cool season turf.

#### 3.0 NUTRIENT MANAGEMENT AREAS

Based on the soil test results, current turf conditions, the intensity of use, and overall visibility and aesthetic considerations, one Nutrient Management Area (NMA) at the Alexandria Campus has been established for this NMP. The number of nutrient management areas was kept to a minimum to facilitate effective management, protect water quality, and maintain healthy turf. Figure 3 shows the nutrient management areas and Figure 4 shows the liming areas. Table 2 presents the application schedule for the nutrient management and liming areas, discussed in greater detail in Section 3.1 below.

NMA 1 includes all soil sampling areas and contains approximately 9.38-acres of turf. As discussed in Section 3.2, some areas within NMA 1 should be temporarily removed from active nutrient management until an effective groundcover/turfgrass can be established.

### 3.1 Nutrient and Liming Applications

### 3.1.1 Nitrogen, Phosphorous and Potassium

Nitrogen, phosphorous (P2O5) and potassium (K2O) are the three macronutrients essential for healthy turf and, along with lime applications, and are the central focus of the NMP. Phosphorous and potassium recommendations are based on the soil laboratory results. Nitrogen recommendations are based on the turfgrass needs, not soil test results, which vary based on the type of turfgrass (cool vs. warm season) and level of management (standard vs. intensive). Recommended rates and timing of all three macronutrients are based on the VNMS&C. This NMP uses most restrictive application rate for each NMA based on individual sample results where multiple sampling areas are part of the same NMA.

The acceptable window for nitrogen application for cool season fescue turf at the Alexandria Campus is six weeks prior to the last spring average frost and six weeks after the first fall average frost from February 27 until December 6. Although aggressive spring and summer nitrogen fertilization can result in lush, dark green foliage, this occurs at the expense of the turf root system. Turf with an inadequate root system will then struggle in the summer heat and moisture conditions. Additionally, too much nitrogen in spring and summer for cool season turf can result in leaching or runoff to nearby waterbodies. The bulk of nitrogen should be applied in monthly increments from September through November.

As phosphorous and potassium are not as mobile as nitrogen and generally reside in soil for longer periods of time, the application timing of these two macronutrients is not as critical as nitrogen. Incremental applications of these nutrients from September to November are recommended.

### 3.1.2 Lime and pH

Soil acidity is critical to plants because it affects the availability of nutrients in the soil and potential leaching of nutrients from the soil. Cool season fescue prefers a soil pH that is slightly acidic, at a level of approximately 6.2 Standard Units (SU). Periodic lime applications are necessary for many Virginia soils to correct low pH, add buffering capacity, to provide secondary nutrients calcium and magnesium as well as some micronutrients. Liming rates are based on the soil test pH and the buffer indices. Based on the 2021 soil samples, one lime application of 40 pounds per 1,000 square feet is recommended for AL-3 and two lime applications totaling 60 pounds per 1,000 square feet for AL-5. See Table 2 for recommended amounts and timing of applications. No liming is recommended for the remainder of the soil sampling areas.

Liming recommendations are only for the first year following sampling. The soil should be tested for soil pH and Buffer pH in the late fall to winter each following year to determine if liming is necessary following the initial recommended liming.

# 3.2 Problem Turfgrass Areas and Temporarily Inactive Nutrient Management Areas

Turf in several areas across the campus appears thin, with bermudagrass mixed in and appears to need additions of topsoil and overseeding. Areas of ineffective groundcover should be temporarily removed from active nutrient management until corrective measures can be applied to improve the turfgrass or groundcover conditions.

Corrective action options vary by area but may include additional soil amendments (compost/topsoil), aeration or shallow tilling, and the use of mulch, turf mats and blankets. Alternative landscaping such as pavers, and other hardscape treatments may be the best alternative for some areas. If turfgrass is the desired vegetative cover, the soil should be retested for soil and buffer pH and adjusted accordingly with limestone as part of corrective action. Once turfgrass is re-established the areas may be included in Nutrient Management Area 1 for nutrient recommendations.

#### 3.3 Selection of Fertilizers

Specific fertilizers have not been selected as a part of this NMP to provide greater flexibility and cost savings. The landscape contractor has the option to select either commonly used fertilizer blends that they may already have in stock or are readily available, or they can use custom blends, a common practice in the commercial landscaping industry. Slow-release nitrogen containing fertilizers are recommended. This NMP will require revision should the landscape contractor and the campus Facility Manager decide to use animal manures or Class B biosolids (not of exceptional quality).

Provided the maximum rate of nitrogen per application and the total annual rates of all three nutrients are not exceeded as detailed in Table 2, the landscape contractor may use their discretion with the exact ratio of nutrients applied per application.

### 3.4 Pre- and Post-Emergent Herbicides

Weed control is a necessary requirement for healthy turf and has been implemented in the past at the Alexandria Campus. In the previous NMP period, pre and post emergent herbicides containing nitrogen fertilizers were applied in spring and early summer months for the campus grounds. As presented in Section 3.1.1, only one application of slow-release nitrogen is recommended in the late spring for NMA 1. Therefore, additional straight application of herbicides without nitrogen additives may be required.

### 3.5 Precautions for Fertilizer Applications

General precautions for fertilizer application include:

- Avoid applying fertilizers on steep slopes 48-hours prior to a rain event.
- Do not apply fertilizers to frozen or snow-covered ground, nor should they ever be used as ice melt.
- Avoid/minimize application of fertilizers to impervious areas such as parking lots, roads, and sidewalks, and within 25 feet of environmentally sensitive areas and stormwater collection/management facilities.
- Remove any granular materials that land on impervious surfaces by sweeping and collecting, and either put the collected material back in the bag or spread it onto the turf.

#### 4.0 ENVIRONMENTALLY SENSITIVE AREAS AND RECOMMENDED BUFFERS

Ten environmentally sensitive areas including stormwater management facilities were identified on the Alexandria Campus as shown on Figures 2 through 4:

- A dry detention facility is in the wooded area adjacent to North Beauregard Street.
- A bioretention facility south of a parking lot east of Netherton Drive.
- A bioretention facility is located north of Building AFA at the entrance drop-off.
- A bioretention facility is located south of Building AA.
- Two bioretention facilities between Buildings AA and AFA.
- Four infiltration facilities south of Building AFA.

A no-fertilizer/pesticide application buffer area of at least 25 feet and preferably 50 feet should be established around these sensitive areas. Where practicable, native vegetation may be an alternative to turf in the buffer areas.

It is noted that identification of sensitive natural resources areas such as wetlands and streams is based on the publicly available National Hydrologic Dataset and the U.S. Fish & Wildlife Service (USFWS) National Wetland Inventory Maps. Field mapping of other wetlands and streams that may exist on the campus was outside the scope of this NMP.

#### 5.0 OTHER TURF MANAGEMENT CONSIDERATIONS

**Aeration** - Extensive core cultivation/aeration in the late summer to early fall is recommended for the Alexandria campus. Core aeration is very disruptive to surface smoothness, but it is the best way to relieve the physical effects of soil compaction and increase soil oxygen levels.

**Grass Seed Type** - Reference the most recent Virginia Cooperative Extension's *Virginia Turfgrass Variety Recommendations* found online at <a href="https://www.sites.ext.vt.edu/newsletter-archive/turfgrass/index.html">https://www.sites.ext.vt.edu/newsletter-archive/turfgrass/index.html</a> when selecting seed mix for over-seeding. The type should be suitable to environmental conditions of the Northern Virginia Transition zone. A general recommendation for the Alexandria Campus is 90% Tall Fescue possibly blended with 10% Kentucky Bluegrass for turf in primarily sunny locations. Fine fescue blends may be more appropriate for shadier turf areas.

**Iron** - Iron applications (particularly foliar applications) may periodically be used for enhanced greening as an alternative to nitrogen. These applications are most beneficial if applied in late spring through summer for cool season grasses and in late summer/fall applications for warmseason grasses. Since iron is a micronutrient, its application levels are very low. The color response is short-lived (typically two to three weeks) because the iron-induced color response in the leaves is removed by mowing.

Management of Grass Clippings - The recycling of grass clippings on turf should be encouraged as an effective means of recycling nitrogen, phosphorus, and potassium. Where aesthetics allow, all clippings from mowing events should be returned to the turf rather than discharging them onto sidewalks or streets. Clippings should not be blown onto impervious surfaces or surface waters, dumped down stormwater drains, or piled outside where rainwater will leach out the nutrients creating the potential for nutrient loss to the environment.

**Spreader Equipment Calibration** - Spreader equipment calibration is critical to NMP implementation. The landscape contractor should supply equipment calibration records to the campus Facility Manager on a routine basis.

#### 6.0 RECORDKEEPING

Proper NMP implementation requires diligent record keeping of fertilizer, lime and herbicide applications, and turfgrass conditions. Important information to retain with the plan includes soil tests reports; spreader settings; calibration results, dates of fertilizer application and rates applied; seeding or renovation; and unusual stresses caused by disease, drought, and pests. This information will also provide the background needed for future plan revisions. NMP Application record keeping forms are included in Appendix B for use for tracking fertilizer, lime, pesticide and herbicides.

### 7.0 REFERENCES


Nutrient Management Training and Certification Regulations 4VAC50-85 (effective date November 23, 2014)

Virginia Nutrient Management Standards and Criteria (Revised July 2014): https://www.dcr.virginia.gov/document/standardsandcriteria.pdf

Urban Nutrient Management Handbook (August 16, 2019); 430-350: <a href="https://resources.ext.vt.edu/">https://resources.ext.vt.edu/</a>

A Spreadsheet-Based Soil Test Converter for Turfgrass Professionals and Nutrient Management Planning in Virginia (November 1, 2018); SPES-60P: https://resources.ext.vt.edu/

Soil Test Note #1 – Explanation of Soil Tests (December 1, 2018): https://resources.ext.vt.edu/



**Table 1: Soil Test Summary** 

| Site: Alexandria Campus - NOVA |             |                    |                        |                         |                  |                         |              |                                |                     |  |  |  |
|--------------------------------|-------------|--------------------|------------------------|-------------------------|------------------|-------------------------|--------------|--------------------------------|---------------------|--|--|--|
| Te                             | sting Lab:  | Wayp               | oint Analytica         | al (Formerly A          | &L Easter        | n Laboratories          | s)           |                                |                     |  |  |  |
| Sample Date: 03/16/2021        |             |                    |                        |                         |                  |                         |              |                                |                     |  |  |  |
|                                |             |                    |                        |                         |                  |                         |              |                                |                     |  |  |  |
| Soil<br>Sampling<br>Area ID    | Square Feet | Soil<br>pH<br>(SU) | Buffer<br>pH (SU)      | P<br>(Mehlich I)<br>ppm | P<br>(H/M/L<br>) | K<br>(Mehlich I)<br>ppm | K<br>(H/M/L) | Soil description               | Turf Species        |  |  |  |
| AL-1                           | 175,014     | 6.3                | Dark Brown Cool season |                         |                  |                         |              |                                |                     |  |  |  |
| AL-2                           | 41,761      | 6.7                | DNC*                   | 22                      | Н-               | 66                      | M            | Dark Brown,<br>Sandy Clay Loam | Cool season, fescue |  |  |  |
| AL-3                           | 15,316      | 5.9                | 6.79                   | 5                       | L+               | 82                      | M+           | Dark Brown,<br>Sandy Clay Loam | Cool season, fescue |  |  |  |
| AL-4                           | 131,607     | 6.7                | DNC*                   | 5                       | L+               | 95                      | Н-           | Dark Brown,<br>Sandy Clay Loam | Cool season, fescue |  |  |  |
| AL-5                           | 45,164      | 5.4                | 6.73                   | 2                       | L-               | 71                      | M            | Dark Brown,<br>Sandy Clay Loam | Cool season, fescue |  |  |  |

Notes: SU = Standard Units; ppm = parts per million; P and K ratings are from Virginia Nutrient Management Standards & Criteria. DNC\* = Buffer pH did not compute because the pH was above 6.2, according to Waypoint Analytical personnel.

# Table 2: Nutrient Application Worksheet for Nutrient Management Area 1

Site: Alexandria Campus - NOVA

Begins: <u>7/15/2021</u> Expires: <u>7/15/2024</u>


Nutrient Management Area: 1

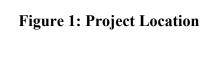
Square Feet: <u>403,759</u> Landscape Plants: Cool Season Turf (Fescue)

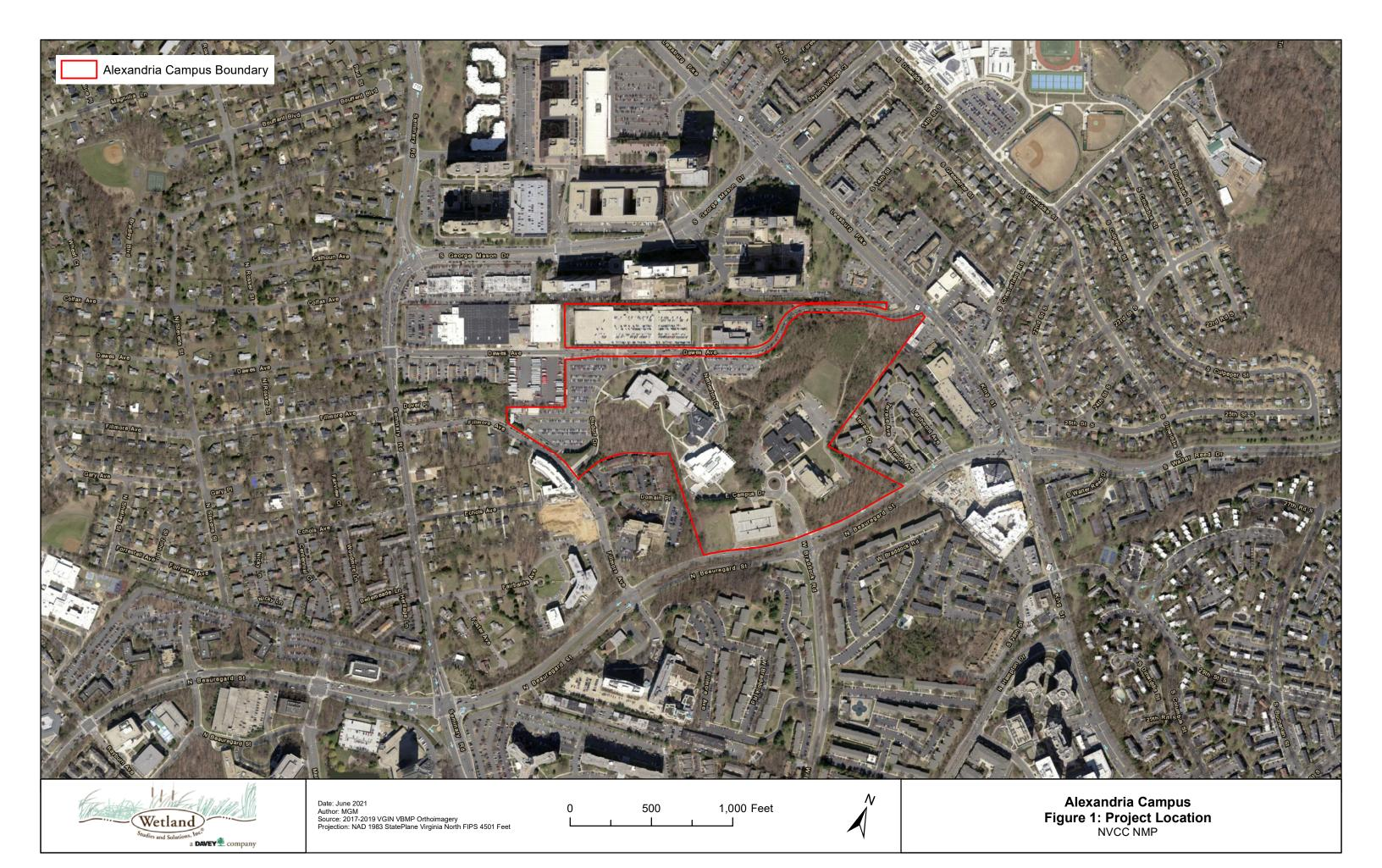
| Annual Nutrient<br>Needs<br>(lbs/1000 ft²)¹ | Application<br>Month/Day <sup>1,2</sup> | Amendment<br>Material Notes              | % Slow<br>Release N | Total N<br>(lbs/1000 ft <sup>2</sup> ) | Total P205 (lbs/1000 ft²) | Total K20<br>(lbs/1000 ft <sup>2</sup> ) | Lime<br>Recommendation<br>(lbs/1000 ft <sup>2</sup> ) <sup>3</sup> |
|---|---|--|---------------------|--|---------------------------|--|--|
|   | April 15-May 15                         | N- Fertilize &<br>Lime                   | 50% or greater      | 0.5                                    | 0                         | 0  | 30 (AL-5)  |
| 2.8*-1.0*-1.0*                              | Sept 1                                  | Aerate,<br>Overseed,<br>Fertilize & Lime | 50% or greater      | 0.9                                    | 0.50                      | 0.5                                      | 40 (AL-3)<br>30 (AL-5)   |
|   | Oct 1                                   | Fertilize                                | 50% or greater      | 0.9                                    | 0.25                      | 0.25                                     |  |
|   | Nov 1                                   | Fertilize                                | 50% or greater      | 0.5                                    | 0.25                      | 0.25                                     |  |
|   | Totals:                                 |  |                     | 2.8                                    | 1.0                       | 1.0                                      |  |

#### **Notes:**

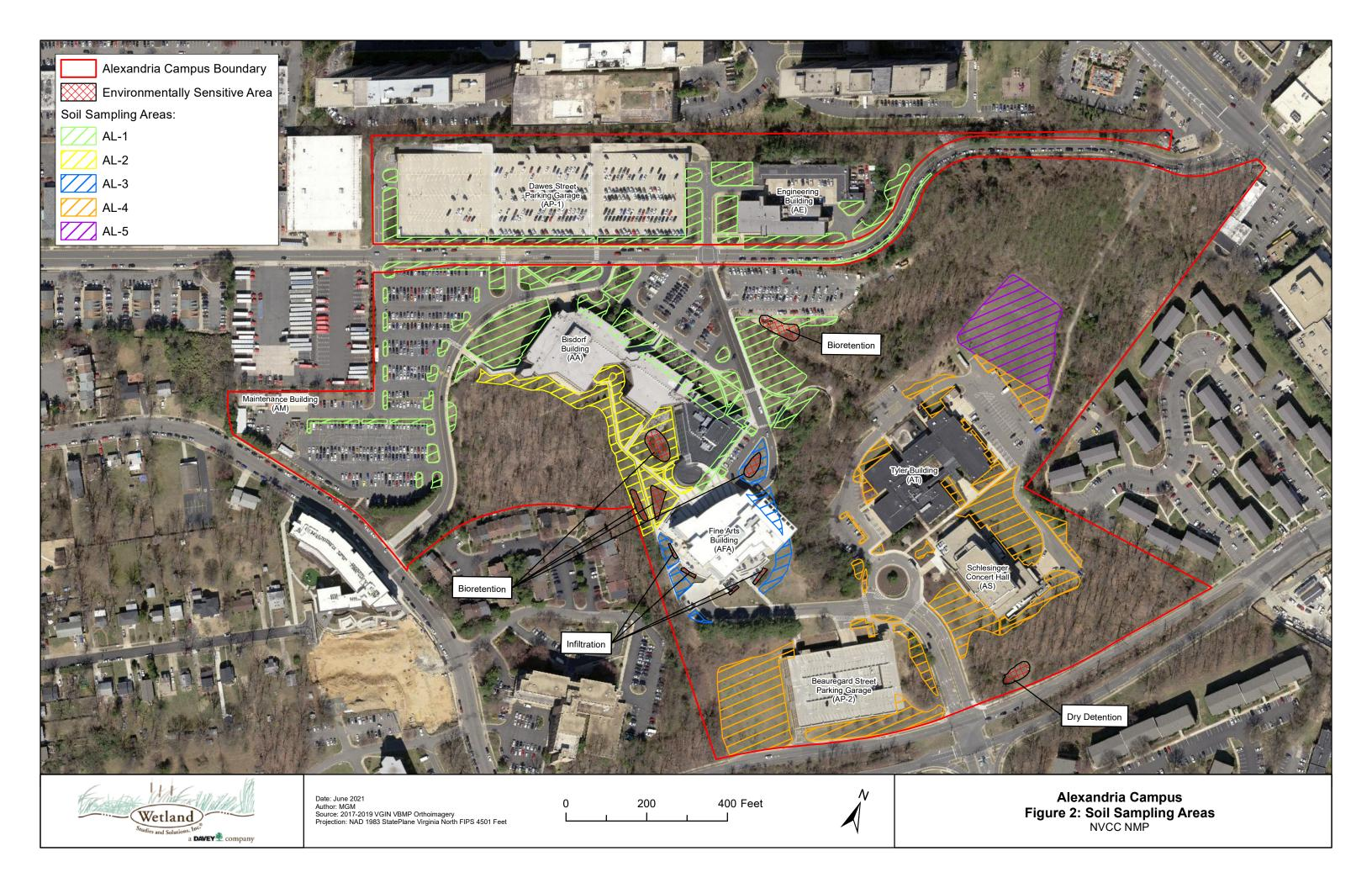
- \* Up to 3.5 lbs. of nitrogen per 1000 ft² is allowed per the VNMS&C, but only 2.8 lbs. per 1000 ft² is recommended in this plan for consistency. Up to 3 lbs. of P2O5 per 1000 ft² is allowed per soil test results but only 1.0 lb. of P2O5 per 1000 ft² is recommended in this plan. Up to 1.5 lbs. of K2O per 1000 ft² is allowed per soil test results but only 1.0 lbs. of K2O per 1000 ft² is recommended in this plan.
- 1. Fertilizer recommendations are flexible provided the following conditions are met: a) no more than 0.7 pounds of Water Soluble N per 1000 ft<sup>2</sup> is applied within a 30-day period; b) no more than 0.9 pounds of Total N (per 1000 ft<sup>2</sup>) may be applied within a 30-day period; and c) Total annual fertilizer amounts for each nutrient should not exceed the Annual Nutrient Needs listed in column 1.
- 2. The month and day designations are a general guideline. Apply as close to the month as possible, using the day designation to determine the interval between applications.
- 3. Lime applications are recommended in the amount of 40 lbs. per 1000 ft<sup>2</sup> for soil sampling area AL-3 and a total of 60 lbs. per 1000 ft<sup>2</sup> for AL-5 spread out over two applications. Lime applications are for the first year after sampling only. Liming for following years should be based on additional soil pH and Buffer pH testing.
- 4. Do not apply inorganic fertilizers on frozen or snow-covered ground, or on denuded areas. Any fertilizer that makes its way onto impervious surfaces should be swept or blown back into pervious turfgrass covered areas. Do not use fertilizers as ice melt.
- 5. Use a drop spreader for application of inorganic fertilizers on turf areas less than 10 feet wide or on slopes greater than 2%.
- 6. Apply pre and/or post emergent herbicides as needed, but do not use fertilizer containing herbicide prior to April 15. Conditions must be met in Note 1.



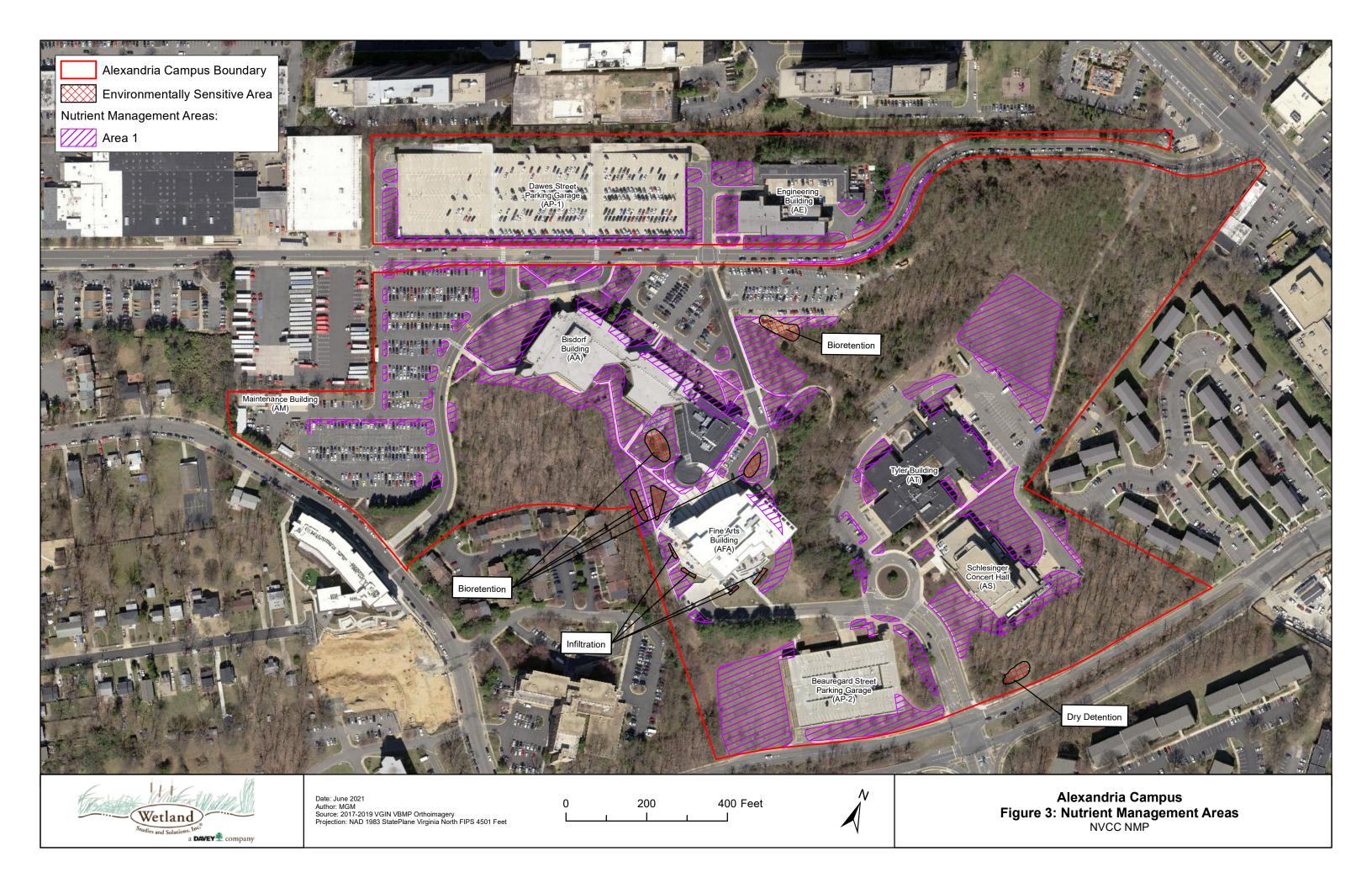





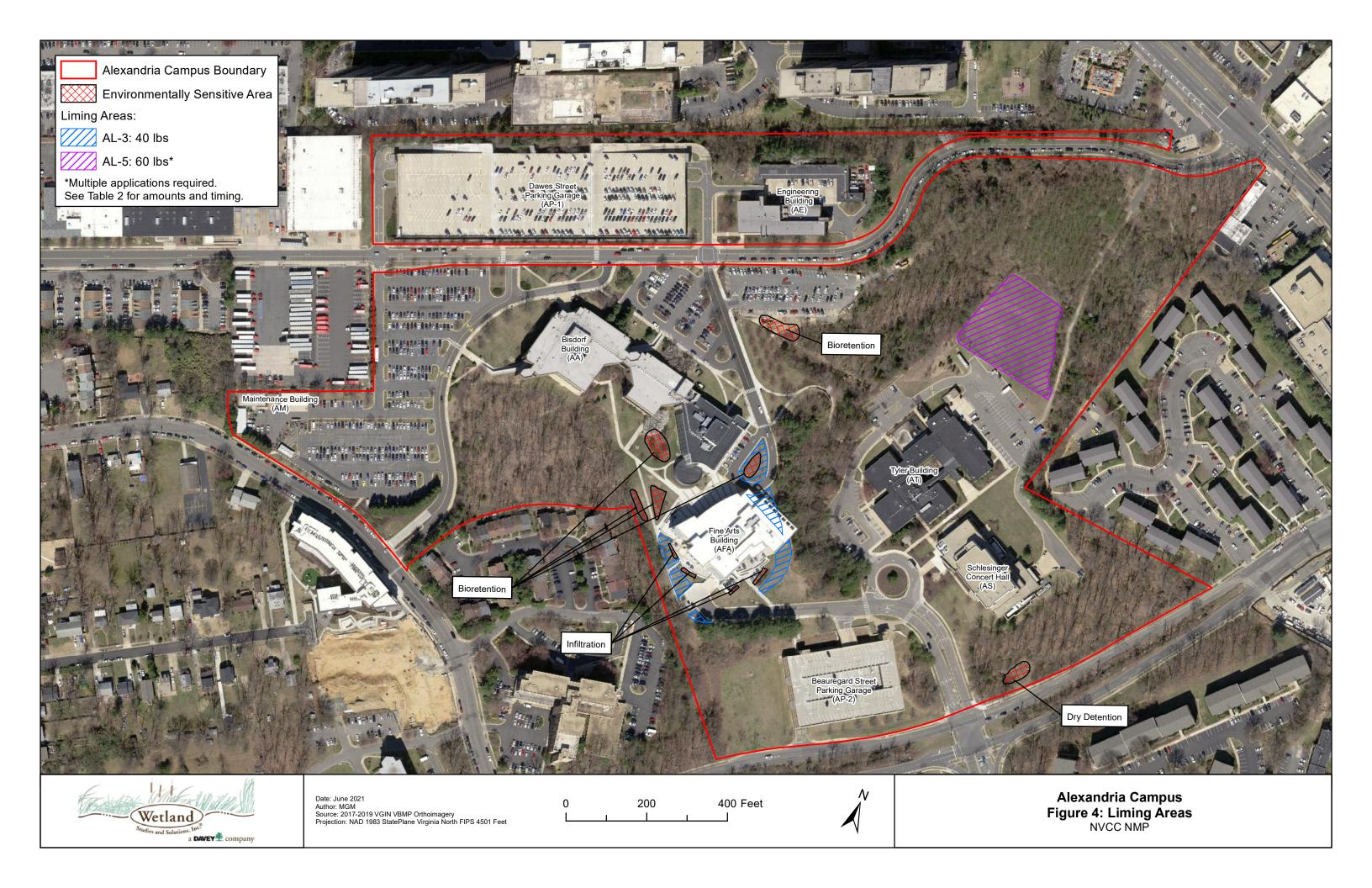

















Page 1 of 1

**Report Number: 21-078-0729** 

**Account Number:** 78934



7621 Whitepine Road, Richmond, VA 23237 Main 804-743-9401 ° Fax 804-271-6446 www.waypointanalytical.com

Send To: Wetlands Studies Solutions

201 Church Street

Suite C

Blacksburg VA 24060

"Every acre...Every year."™

**Grower:** NVCC Alexandria 5000 Dawes Ave Alexandria VA 22311

**SOIL ANALYSIS REPORT** 

Analytical Method(s): SMP Bu

SMP Buffer pH

Mehlich 3 Lo

Loss On Ignition

water pH

| 0 1 15                |               | ОМ        | W/V           | ENR   |           |      | Phosph | orus |          | Potas    | sium | Magnes      | ium | Calci     | um | Sodium                    | р          | Н               | Acidity       | C.E.C    |
|-----------------------|---------------|-----------|---------------|-------|-----------|------|--------|------|----------|----------|------|-------------|-----|-----------|----|---------------------------|------------|-----------------|---------------|----------|
| Sample ID<br>Field ID | Lab<br>Number | %<br>Rate | Soil<br>Class | lbs/A | M3<br>ppm | Rate | ppm    | Rate | ppm Rate | K<br>ppm |      | Mg<br>ppm F |     | Ca<br>ppm |    | Na<br><sub>ppm</sub> Rate | Soil<br>pH | Buffer<br>Index | H<br>meq/100g | meq/100g |
| AL-1                  | 19564         | 5.6<br>H  |               | 148   | 23        | L    |        |      |          | 89       | L    | 228         | Н   | 1367      | М  |                           | 6.3        |                 | 1.1           | 10.1     |
| AL-2                  | 19565         | 5.4<br>H  |               | 141   | 55        | Н    |        |      |          | 93       | L    | 202         | M   | 1946      | Н  |                           | 6.7        |                 | 0.5           | 12.2     |
| AL-3                  | 19567         | 5.3<br>H  |               | 144   | 19        | L    |        |      |          | 115      | М    | 164         | Н   | 1064      | М  |                           | 5.9        | 6.79            | 1.4           | 8.4      |
| AL-4                  | 19568         | 6.5<br>H  |               | 150   | 19        | L    |        |      |          | 134      | М    | 338         | Н   | 1949      | Н  |                           | 6.7        |                 | 0.6           | 13.5     |
| AL-5                  | 19569         | 5.0<br>H  |               | 140   | 12        | VL   |        |      |          | 100      | М    | 141         | Н   | 708       | М  |                           | 5.4        | 6.73            | 2.0           | 7.0      |

|                       |        |         |         |          | l l    |                               |               |                |                |                |                |               |                  | <u> </u> |
|-----------------------|--------|---------|---------|----------|--------|-------------------------------|---------------|----------------|----------------|----------------|----------------|---------------|------------------|----------|
|                       |        | Perce   | nt Base | Saturati | on     | Nitrate                       | Sulfur        | Zinc           | Manganese      | Iron           | Copper         | Boron         | Soluble Salts    |          |
| Sample ID<br>Field ID | K<br>% | Mg<br>% | Ca<br>% | Na<br>%  | H<br>% | NO <sub>3</sub> N<br>ppm Rate | S<br>ppm Rate | Zn<br>ppm Rate | Mn<br>ppm Rate | Fe<br>ppm Rate | Cu<br>ppm Rate | B<br>ppm Rate | SS<br>ms/cm Rate |          |
| AL-1                  | 2.3    | 18.8    | 67.7    |          | 10.9   |                               |               |                |                |                |                |               |                  |          |
| AL-2                  | 2.0    | 13.8    | 79.8    |          | 4.1    |                               |               |                |                |                |                |               |                  |          |
| AL-3                  | 3.5    | 16.3    | 63.3    |          | 16.7   |                               |               |                |                |                |                |               |                  |          |
| AL-4                  | 2.5    | 20.9    | 72.2    |          | 4.4    |                               |               |                |                |                |                |               |                  |          |
| AL-5                  | 3.7    | 16.8    | 50.6    |          | 28.6   |                               |               |                |                |                |                |               |                  |          |

Values on this report represent the plant available nutrients in the soil. Rating after each value: VL (Very Low), L (Low), M (Medium), H (High), VH (Very High). ENR - Estimated Nitrogen Release. C.E.C. - Cation Exchange Capacity.

Explanation of symbols: % (percent), ppm (parts per million), lbs/A (pounds per acre), ms/cm (milli-mhos per centimeter), meq/100g (milli-equivalent per 100 grams). Conversions: ppm x 2 = lbs/A, Soluble Salts ms/cm x 640 = ppm.

This report applies to sample(s) tested. Samples are retained a maximum of thirty days after testing.

Analysis prepared by: Waypoint Analytical Virginia, Inc.

by: fauric Mc Growy



|          |                       |             | F             | ertilizer App  | plication Reco         | ords         |           |                                 |                               |
|----------|-----------------------|-------------|---------------|----------------|------------------------|--------------|-----------|---------------------------------|-------------------------------|
|          | Customer In           | formation   |               |                |                        | М            | anagement | Area Information                |                               |
| Name:    |                       |             |               |                | Mana                   | gement Are   | a ID:     |                                 |                               |
|          |                       |             |               |                | Manag                  | ement Area   | Size:     |                                 |                               |
| Address: |                       |             |               |                | Та                     | rget Species | 5:        |                                 |                               |
|          |                       |             |               |                | Notes:                 |              |           |                                 |                               |
| Date     | Supervisor/Applicator | Wea<br>Temp | Wind<br>Speed | ions<br>Precip | Fertilizer<br>Analysis | Rate         | Amount Fe | ertilizer Used (1000<br>lbs/AC) | Application<br>Equipment Used |
|          |                       |             |               |                |                        |              |           |                                 |                               |
|          |                       |             |               |                |                        |              |           |                                 |                               |
|          |                       |             |               |                |                        |              |           |                                 |                               |
|          |                       |             |               |                |                        |              |           |                                 |                               |

|          |                       |           | Н             | erbicide Ap    | plication Rec               | ords        |         |                  |                               |  |  |  |  |
|----------|-----------------------|-----------|---------------|----------------|-----------------------------|-------------|---------|------------------|-------------------------------|--|--|--|--|
|          | Customer In           | formation |               |                | Management Area Information |             |         |                  |                               |  |  |  |  |
| Name:    |                       |           |               |                | Mana                        | gement Are  | a ID:   |                  |                               |  |  |  |  |
|          |                       |           |               |                | Manag                       | gement Area | a Size: |                  |                               |  |  |  |  |
| Address: |                       |           |               |                | Та                          |             |         |                  |                               |  |  |  |  |
|          |                       |           |               |                | Notes:                      |             |         |                  |                               |  |  |  |  |
| Date     | Supervisor/Applicator | Wea       | Wind<br>Speed | ions<br>Precip | Herbicide<br>Analysis       | Rate        | Amount  | : Herbicide Used | Application<br>Equipment Used |  |  |  |  |
|          |                       |           |               |                |                             |             |         |                  |                               |  |  |  |  |
|          |                       |           |               |                |                             |             |         |                  |                               |  |  |  |  |
|          |                       |           |               |                |                             |             |         |                  |                               |  |  |  |  |
|          |                       |           |               |                |                             |             |         |                  |                               |  |  |  |  |

|          | Lime Application Records |           |               |        |                  |            |           |                              |                               |  |  |  |  |  |
|----------|--------------------------|-----------|---------------|--------|------------------|------------|-----------|------------------------------|-------------------------------|--|--|--|--|--|
|          | Customer In              | formation |               |        |                  | М          | anagement | Area Information             |                               |  |  |  |  |  |
| Name:    |                          |           |               |        | Mana             | gement Are | a ID:     |                              |                               |  |  |  |  |  |
|          |                          |           |               |        | Manag            | ement Area | Size:     |                              |                               |  |  |  |  |  |
| Address: |                          |           |               |        | Notes:           |            |           |                              |                               |  |  |  |  |  |
|          |                          |           |               |        | Notes.           |            |           |                              |                               |  |  |  |  |  |
|          |                          | Wea       | ther Condit   | tions  |                  |            |           |                              |                               |  |  |  |  |  |
| Date     | Supervisor/Applicator    | Temp      | Wind<br>Speed | Precip | Lime<br>Analysis | Rate       |           | unt Lime Used<br>000 lbs/AC) | Application<br>Equipment Used |  |  |  |  |  |
|          |                          |           |               |        |                  |            |           |                              |                               |  |  |  |  |  |
|          |                          |           |               |        |                  |            |           |                              |                               |  |  |  |  |  |
|          |                          |           |               |        |                  |            |           |                              |                               |  |  |  |  |  |
|          |                          |           |               |        |                  |            |           |                              |                               |  |  |  |  |  |

|          | Pesticide Application Records |           |               |        |                       |             |           |                  |                               |  |  |  |  |  |
|----------|-------------------------------|-----------|---------------|--------|-----------------------|-------------|-----------|------------------|-------------------------------|--|--|--|--|--|
|          | Customer In                   | formation |               |        |                       | М           | anagement | Area Information |                               |  |  |  |  |  |
| Name:    |                               |           |               |        | Mana                  | gement Are  | a ID:     |                  |                               |  |  |  |  |  |
|          |                               |           |               |        | Manag                 | ement Area  | a Size:   |                  |                               |  |  |  |  |  |
| Address: |                               |           |               |        | Та                    | rget Specie |           |                  |                               |  |  |  |  |  |
|          |                               |           |               |        | Notes:                |             |           |                  |                               |  |  |  |  |  |
|          |                               | Wea       | ther Condit   | tions  |                       |             |           |                  |                               |  |  |  |  |  |
| Date     | Supervisor/Applicator         | Temp      | Wind<br>Speed | Precip | Pesticide<br>Analysis | Rate        | Amoun     | t Pesticide Used | Application<br>Equipment Used |  |  |  |  |  |
|          |                               |           |               |        |                       |             |           |                  |                               |  |  |  |  |  |
|          |                               |           |               |        |                       |             |           |                  |                               |  |  |  |  |  |
|          |                               |           |               |        |                       |             |           |                  |                               |  |  |  |  |  |
|          |                               |           |               |        |                       |             |           |                  |                               |  |  |  |  |  |